

Building capacity at local level for the inclusion of Roma

137 Municipalities *

in Bulgaria & Romania





120 Roma Community
Action Groups (CAG)



68 Action Plans for Roma Inclusion adopted by Local Councils



result of ROMACT process



25,000€

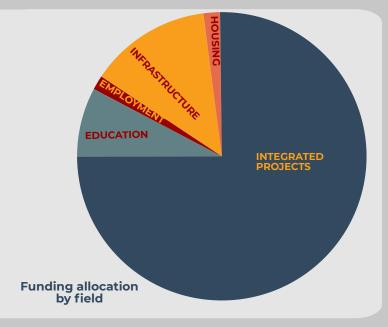
invested by ROMACT / municipality / year

138,584,966€

generated through 104 projects with direct ROMACT support

131,323,048€

coming from EU funds



73 ROMACT grants benefiting Roma communities

for a total of **270,890** €

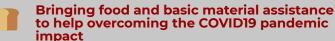


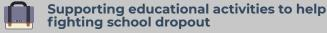
















5824
participants to training and coaching sessions



monitoring & evaluation

crisis management

public procurement

local council duty & responsabilities

community development project management

partnership management communication & advocacy

accessing EU funds

